PUTTING STUDENTS FIRST



Building Aid & Overview of the School Budget Process

November 10, 2021 State Aid and Financial Planning Services



Agenda

- Building Aid Overview
- Building Aid Reports for Districts
- Overview of SchoolDistrict Budget Process



Building Aid Overview

Building Aid Overview

- Building Aid is the largest expense-based aid category for school districts within NYS
 - > 2021-22 Building Aid = \$3.2B

Aidable Building Expenditures Selected Building Aid Ratio

Building Aid

- Districts are aided based on approved aidable building expenses multiplied by their selected aid ratio
- There are four possible tiers which a district may be aided under for this aid category

Current Year Building Aid Ratio

RWADA Aid Ratio:

Selected Building Aid Ratio: There are four different tiers which a district may be aided under (aid ratios may be different for each tier).

- Tier 1: (BLD) Voter approval before 7/1/98
- ➤ Tier 2: (BLD10) Voter approval between 7/1/98 6/30/00
- ➤ Tier 3: (BLD3) Voter approval between 7/1/00 6/30/05
- ➤ Tier 4: (BLD4) Voter approval between 7/1/05 Current

- Pre-Chapter 97 projects have Commissioner's Approval Date (CAD) before 7/1/11
 - Generate aid before completion of project
- Chapter 97 projects have
 CAD on or after 7/1/11
 - Do not generate aid until project is complete and all paperwork is submitted to NYSED's Facilities Planning Office

COMPARISON OF OLD P	ROJECTS v. NEW
PRE CHAPTER 97	CHAPTER 97
Aid commenced the later of 18 months after NYSED approval date OR: Notification that a general construction contract was signed (SA-139 submission)	If the SA-139 from has been submitted by the deadline to be included in the aid projections for Potential Aid, actual aid commences the <u>later</u> of 18 months after NYSED approval date <u>AND</u> : When the CSC <u>and</u> the FCR are filed (unless Capital Outlay Exception or Early Aid Start requests have been approved by NYSED)
Aid was initially based on the lesser of cost allowance or costs reported on SA-139 Aid was adjusted to reflect costs reported on FCR or cost allowance for aid • Adjustments up = Prior year adjustment • Adjustments down = overpayment (aid deduct)	Aid is based on the lesser of FCR costs or maximum cost allowances • No prior year adjustments or overpayments
FCR Deadlines Applied	No longer FCR Deadlines (Except for Capital Outlay Exception and Early Aid Start Projects)
FP-FI submitted to align construction costs and financing with SA-139 submission	FP-FI only submitted for adding or changing EXCEL allocation or for projects with SSBA funds (Districts should check with Facilities Planning regarding FP-FI submission requirement)

Building Aid for Chapter 97 Projects

- Aid is generated once all the following have been met:
 - At least 18 months after the Commissioner's Approval Date (CAD) and
 - > SA-139 submitted and
 - Certificate of Substantial Completion (CSC) submitted and
 - Final Cost Report (FCR) submitted

8 Building Aid Reports

Building Aid Reports on NYSED's State Aid Website

This is where you will find back up details to your Building Aid estimate from the 2021-22 Enacted Budget

2021-2022 LEGISLATIVE BUDGET

- 2021-22 State Aid Projections based on the Legislative Budget
- 2021-22 State Aid Projections Foundation Aid
- 2021-22 State Aid Projections Excess Cost for Students w/ Disabilities and UPREK
- 2021-22 State Aid Projections BOCES, Transportation and Summer Trans Aid
- 2021-22 State Aid Projections Building Aid
- 2021-22 State Aid Projections Building Reogranization Incentive Aid
- 2021-22 State Aid Projections Full Day K, Inst Mat, Op Reorg Incentive Aid
- 2021-22 State Aid Projections Transitional Aid for Charter School Payment
- 2021-22 State Aid Projections Special Services Aids for Non-Comp of BOCES
- 2021-22 State Aid Projections Combined Fixed and Indiv Payment Schedule
- Definitions and Explanation of Aids Displayed

https://stateaid.nysed.gov/

10

DB ED: 0145C RUN NO: SA212-2 STATE OF NEW YORK

03/31/21

2021-22 STATE AID PROJECTIONS
BUILDING AID

DISTRICT CODE: DISTRICT NAME:

Aid Ratios are not static and may be subject to change if your district is not covered under the "held harmless" provision.

SEE NOTE BELOW TIER 1: PROJ APPRVD < 7/1/98 CURRENT AV/RWADA AID RATIO SEL RATIO FOR 20-21 BLDG AID TIER 1 SELECTED AID RATIO LEGEND FOR CURR YR BLDG AID TIER 2: PROJ APPRVD >= 7/1/98 INCENTIVE DECIMAL TIER 2 SELECTED AID RATIO TIER 3: PROJ APPRVD >= 7/1/00 SEL RATIO FOR 99-00 BLDG AID LOW INCOME AID RATIO SELECTED RATIO INCENTIVE DECIMAL TIER 3 SELECTED AID RATIO TIER 4: PROJ APPRVD >= 7/1/05 LOW INCOME AID RATIO SELECTED RATIO N/RC CATEGORY CODE (2003) HNSBAR, IF N/RC CODE < 5 INCENTIVE DECIMAL TIER 4 SELECTED AID RATIO

0.78300 0.883 0.88300 93-94 BLD AR 0.95000 0.95000 0.883 0.00000 0.78300 0.10000 0.78300 0.78300 0.78300 0.10000 0.78300

Using BLD SBA Output Report to Find Your Aid Ratios

Current Year Aid ratios for each of the Building Aid Tiers can be found within the BLD SBA output report

JL	ir Ald Ratios		
	B. SUMMARY OF BUILDING AID RATIOS PART I. 2020-21 BUILDING AID RATIO FOR PROJECTS WITH VOTER APPROVAL PRIOR TO 7/1/1998 - TIER 1		
8	2017 ACTUAL VALUATION	(OSC)	430.586.729
9	2018-19 RWADA	(2019-20 ATT ENT 96)	1,233
10	2017 VALUATION / 2018-19 RWADA	(ENT 8 / ENT 9)	349,218
11	ENTRY 10 / 832,200	(ENT 10 / 832,200)	0.419
12	ENTRY 11 * .510	(ENT 11 * .510)	0.213
13	2020-21 RWADA AID RATIO	(1.000 - ENT 12, MAX .950)	0.787
14	SELECTED 2019-20 BUILDING AID RATIO	(2019-20 SBA ENT 15)	0.883
15	SELECTED 2020-21 BUILDING AID RATIO	(GREATER OF ENT 13 OR ENT 14)	0.883
	PART II. 2020-21 BUILDING AID RATIO FOR PROJECTS WITH VOTER APPROVAL ON OR AFTER 7/1/1998 BUT PRIOR TO 7/1/2000 - TIER 2		
16	SELECTED 2020-21 BUILDING AID RATIO ENHANCED BY 10% INCENTIVE	(ENT 15 + .100, MAX .950)	0.950
	PART III. 2020-21 BUILDING AID RATIO FOR PROJECTS WITH VOTER APPROVAL ON OR AFTER 7/1/2000 BUT PRIOR TO 7/1/2005 - TIER 3		
17	SELECTED 1999-00 BUILDING AID RATIO MINUS 10%		0.783
18	REVISED SELECTED 2020-21 BLDG AID RATIO	(GREATER OF ENT 13 OR ENT 17, MAX .950)	0.787
19	BUILDING AID RATIO FOR LOW WEALTH (LOW INCOME) AID ELIGIBLE SCHOOL DISTRICTS (LOW WEALTH DISTRICTS INCLUDE THOSE WHOSE PUPIL WEALTH RATIO IS > 2.5 AND ALTERNATE PUPIL WEALTH RATIO IS < .85)	(1.263 * SELECTED SHARING RATIO)	0.000
20	2020-21 BLD3 SELECTED BUILDING AID RATIO FOR LOW WEALTH (LOW INCOME) SCHOOL DISTRICTS ENHANCED BY 10% INCENTIVE	((GREATER OF ENT 18 OR ENT 19) + .100, MAX .950)	0.000
21	2020-21 BLD3 SELECTED BUILDING AID RATIO ENHANCED BY 10% INCENTIVE	(ENT 18 + .100, MAX .950)	0.887
	PART IV. 2020-21 BUILDING AID RATIO FOR PROJECTS WITH VOTER APPROVAL ON OR AFTER 7/1/2005 - TIER 4		
22	HIGH NEEDS SUPPLEMENT	(ENT 18 * .05)	
23	0.98 MINUS 2020-21 SEL BUILDING AID RATIO BEFORE 10%	(0.98 - ENT 18)	
24	HIGH NEEDS SUPPLEMENTAL BUILDING AID RATIO (HNSBAR)	(LESSER OF ENT 23 OR ENT 22)	0.000
25	SELECTED 2020-21 BUILDING AID RATIO BEFORE 10% PLUS HNSBAR	(ENT 18 + ENT 24)	
26	SELECTED 2020-21 BUILDING AID RATIO + HNSBAR ENHANCED BY 10% INCENTIVE	(ENT 25 + .100, MAX .980)	
27	2020-21 BLD4 SELECTED BUILDING AID RATIO ENHANCED BY 10% INCENTIVE	(IF HNSBAR, ENT 26, ELSE ENT 21)	0.887

Additional Building Reports

IMPORTANT INFORMATION ABOUT BUILDING AID

Retro projects

2020-21 Aidable Debt Service for projects with debt still outstanding as of 7-1-2002

The above Retro Bond Information link temporarily will redirect users to the 2018-19 BOND

LEVEL INFORMATION until the 2019-20 BOND LEVEL INFORMATION page is available.

Status report for recent projects

State Aid Building Project Status Report (SA777)

Prospective project report

District Level Prospective Projects Information

Status report for recent projects

District Level Assumed Amortization Capital Outlay Details

Excel allocations and claims

District Level EXCEL Cover Sheet

Retro Project Report

State Aid Building - Aidable Debt Service for projects with debt still outstanding as of 7-1-2002 District:



Alteration /

Maximum

25.0

126,422

Waightad

Amount Issued: Date of Original Issuance:

Duilding Project

10,000,000

Additions

11 / 24 / 1998

Retro Project #'s

Code	Nunber	Cost	Construction Cost	Cost	Reconstruction Cost	Project Life	Useful Life
0001	001 001	504,649 22,494,081	0 22,494,081	0	504,649 0	15.0 30.0	7,569,735 674,822,430
	001	22,998,730	22,404,001	· ·	Ü	00.0	682,392,165

New

Alleurable

Blended Maximum Useful Life: 29.5

Original Term of Bond: 16.0

Term based on prior Retro borrowing: 30.0
Selected Maximum Useful Life: 30.0

Period Prior to 1 July 2002 : 5.0

Sel. Remaining Term for Amortization :
Remaining Life as of July 2017 :

Remaining Life as of July 2017: 10.0 Principal Outstanding as of July 2017: 1,052,967

Interest Rate: 5.157%

Debt Service for Amortization Year 17 of 25 : 136,095

Bond Percent: 92.892%

Aidable Debt Service for Amortization Year 17 of 25 :

Remaining Period of Probable Usefulness (PPU) as of 7/2017

Debt service amount for current year

State Aid Building Project Status Report

Review SA-777 report to determine whether the SA-139 form is on file and processed.

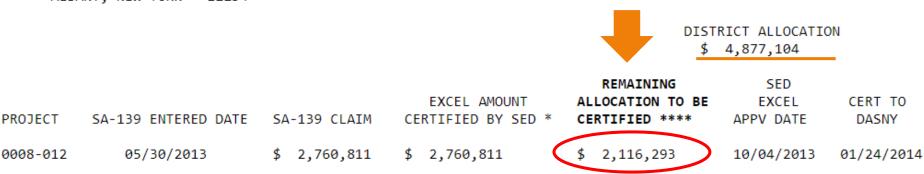
The Orange Arrow indicates a project with SA-139 on file that has not been processed.

SA777	,	NEW YORK STATE E				0/22/21
			ID SERVICES	SA-139	s shoul	d be filed as
		BUILDING PR	OJECTS ON FIL	soc	n as the	general
DICTO	TCT.					ontracts are
DISTR	ici:			33	signe	
			DATE	TOTAL	PROJ	FINAL
			CONTRACT	PROJECT		COST
BLDG	PROI	PROJECT NAME	SIGNED		BASIS	REPORT
0001	001	THE TROSECT IN THE THEFT	07/15/98	\$504,650		
0001	002		11/12/98	\$1,256,350		PROCESSED
0001	003	CENTRAL HS-FOURTH STREET	FILE SA-139	\$630,325		
0003	001		02/12/02	\$943,510		PROCESSED
0003	002		02/11/02	\$8,482,025	SA-139	PROCESSED
0003	003		05/10/04	\$4,594,318	SA-139	PROCESSED
0003	004		03/17/09	\$820,705	SA-139	PROCESSED
0003	005	ELEMENTARY SCHOO	02/26/19	\$3,128,917	SA-139	
0003	006	ELEMENTARY SCHOO	02/09/21	\$7,030,577	SA-139	
0006	002		07/10/97	\$1,095,000	SA-139	PROCESSED
0006	003		06/18/97	\$144,000	SA-139	PROCESSED
0006	004		02/11/02	\$700,339	SA-139	PROCESSED
0006	005		03/17/09	\$294,847	SA-139	PROCESSED
8000	FP1			\$6,000	SA-4	
8000	001		03/04/98	\$22,500,000	SA-139	PROCESSED
8000	002		02/11/02	\$6,374,122	SA-139	PROCESSED
8000	003		05/10/04	\$898,097	SA-139	PROCESSED
8000	004		03/17/09	\$3,106,518	SA-139	PROCESSED
9008	005	NEW MIDDLE/HIGH SCHOOL	02/26/19	\$13,739,350	SA-139	X ←
0008	006	NEW MIDDLE/HIGH SCHOOL	FILE SA-139	\$100,000	SA-4	
4005	001			\$116,556	SA-4	
4012	001		03/17/09	\$784,281	SA-139	PROCESSED
5014	001		05/10/04	\$5,767,585	SA-139	PROCESSED
5014	002	BUS MAINT. GARAGE	02/09/21	\$453,573	SA-139	
7009	001		FILE SA-139	\$50,000	SA-4	
7010	001		FILE SA-139	\$40,000	SA-4	
7011	001		FILE SA-139	\$18,000	SA-4	
7999	E01		FILE SA-139	\$343,219		
7999	001		03/25/96	\$365,674	SA-139	PROCESSED

EXCEL Capital Project Report

THE UNIVERSITY OF THE STATE OF NEW YORK
THE STATE EDUCATION DEPARTMENT
OPERATIONS AND MANAGEMENT SERVICES
STATE AID UNIT
WEST HALL #507, EDUCATION BUILDING
ALBANY, NEW YORK 12234

EXCEL COVER SHEET OCTOBER 29, 2021



Prospective Project Report

Aid for prospective projects may be calculated on a project-by-project basis using this report.

Estimated aid is not tied to borrowing, but based on estimated "debt service" payments calculated by SED.

Pre-Chapter 97 versus Chapter 97 projects within report

STATE AID BUILDING - PROSPECTIVE PROJECT AMORTIZATION

```
DISTRICT:
                                                   DATE: 11/01/21
   PROJECT NUMBER: 0001-003
                                PROJECT NAME: CENTRAL HS-FOURTH STREET
   VOTER AUTHORIZATION DATE: 12/20/1999 BLD10
   COMMISSIONER APP DATE: 06/19/2001
             SA-139 HAS NOT BEEN RECEIVED FOR THIS PROJECT
   PROJECT NUMBER: 0003-003
                                PROJECT NAME:
   VOTER AUTHORIZATION DATE: 04/08/2003 BLD3
                                                            JULY 2019
ASSUMED PAYMENTS:
                    450,776
DEBT SERVICE:
                                         450,776
                                                              450,776
AMORTIZED PRINCIPAL: 5,091,543
                                     CAPITAL OUTLAY:
CMMSR APP DATE: 01/30/04 DATE CONTRACT SIGNED: 05/10/04 INT RATE: .038750
CONTRACT DATE NOTIFICATION TO SED (SA-139 RECEIVE DATE): 09/07/2004
   PROJECT NUMBER: 0003-004
                                PROJECT NAME:
   VOTER AUTHORIZATION DATE: 12/06/2007 BLD4
                  JULY 2010
                                      INTERIM YEARS
                                                           JULY 2024
ASSUMED PAYMENTS:
DEBT SERVICE:
                    73,136
                                                              73,136
                         849,547
                                     CAPITAL OUTLAY:
                                                           36,041
CMMSR APP DATE: 01/16/09 DATE CONTRACT SIGNED: 03/17/09 INT RATE: .034716 PPU: 15
CONTRACT DATE NOTIFICATION TO SED (SA-139 RECEIVE DATE): 10/14/2009
   PROJECT NUMBER: 0003-005
                                PROJECT NAME: ALLEGANY ELEMENTARY SCHOOL
   VOTER AUTHORIZATION DATE: 05/16/2017 BLD4 ** CHAPTER 97 **
                                              EARLY AID START APPROVAL DATE: 12/17/2020
                  JULY 2020
                                     INTERIM YEARS
                                                           JULY 2034
ASSUMED PAYMENTS:
                                          224,438
                                                             224,438
                        2,738,881 CAPITAL OUTLAY:
AMORTIZED PRINCIPAL:
                                                          253,771
CMMSR APP DATE: 12/13/18 DATE CONTRACT SIGNED: 02/26/19 INT RATE: .027731 PPU: 15
   FINAL CSC RECEIVE DATE: 10/28/2021
                                             FINAL FCR RECEIVE DATE: 00/00/0000
CONTRACT DATE NOTIFICATION TO SED (SA-139 RECEIVE DATE): 09/04/2019
```

Projecting Building Aid

- Information to Gather:
 - Prospective Project Amortization Report
 - Building Aid Output Reports
 - Retro Bond Report
 - Projected Building Aid Runs
- Build a template to create a schedule of Building Aid over the PPU of each project
 - Account for the applicable Building Aid Ratios (BARs) and Assumed Debt Service (ADS)
 - Attempt to tie out to the Building Aid Runs and/or Building Aid Output Reports

Projecting Building Aid (cont.)

Example Building Aid Template:

- 1. Assumed Debt Service from the Prospective Project Amortization, Retro and BLD4/BLD4-EST Reports
- ADS compared to Output Reports
- 3. ADS for "Other "
 Purposes (EPC, Water Testing, BCS, etc.)

⊿ A	В	C	D		
1	SCHOOL DISTRICT		If subject to Reorganization Aid or EPC without		
2 Buildin	g Aid Reconciliation		voter approval, code (*)		
3 Proj#	Tier	Source:	•	20/21	21/22
9 0004-023	BLD4	Prospective Projects	*	142,144	142,144
0 0005-012	BLD3	Prospective Projects		37,310	37,310
1 0005-013	BLD	Prospective Projects		18,686	18,686
2 0005-014	BLD4	Prospective Projects		1,238	1,238
0005-018	BLD4	Prospective Projects	EPC	97,708	97,708
4 0005-019	BLD4	Prospective Projects	20.0000	32,528	32,528
25 0005-020	BLD4	Prospective Projects		144,490	144,490
26 0005-021	BLD4	Prospective Projects		97,120	97,120
7 0005-022	BLD4	Prospective Projects		27,238	27,238
28 0005-023	BLD4	Prospective Projects		8,538	8,538
9 0011-001	BLD4	Prospective Projects		52,044	52,044
5007-006	BLD4	Prospective Projects	EPC	4,876	4,876
5007-007	BLD4	Prospective Projects		13,170	13,170
2 5007-008	BLD4	Prospective Projects		22,502	22,502
5007-009	BLD4	Prospective Projects		4,232	4,232
4 7999-003	BLD4	Prospective Projects		99,356	99,356
5 0001-009	BLD	Retroactive Projects		386,654	386,654
Cap Exc	BLD4	BLD4/BLD4-EST Line 1		-	56,053
38				2,431,986	2,488,039
39				_	
10	BLD	2020-21 BLD Lines 3 & 7		405,340	405,340
¥1	BLD10			9 7 /2	-
12	BLD3	2020-21 BLD3 Line 7		37,310	37,310
13	BLD4	2020-21 BLD4 Line 3		1,989,336	2,045,389
14				2,431,986	2,488,039
45		Code for Above (*)			
16	BLD Reorgan.	Sum of RA		540	87
17	BLD10 Reorgan.	Sum of R1		-	
18	BLD3 Reorgan.	Sum of R2		546	87
19	BLD4 Reorgan.	Sum of R		1.7	
50	BLD4 EPC	Sum of EPC		372,096	372,096
1 Other:	Water Testing	BLD4 Line 10.5		11,000	11,000
52	Metal Detectors	BLD3 Line 26		140	15,000
53	Building Cond Survey	BCS Line 5		-	

Projecting Building Aid (cont.)

Example Building Aid Template:

- Find the Current Year BARs
- Find the Projected Year BARs
- 3. Apply the BARs to the ADS to Project Building Aid for the Current and Projected Years over the Project's PPU

_ A	В	С	D	E	F
			If subject to Reorganization		
1	SCHOOL DISTRICT		Aid or EPC without		
			voter approval,		
	ng Aid Reconciliation		code (*)		
3 Proj#	Tier	Source:		20/21	21/22
55 Aid Ratio				Subject to change	
56	BLD	BLD Line 25		0.866	0.866
57	BLD10	BLD10 Line 28		0.950	0.950
58	BLD3	BLD3 Line 32		0.950	0.950
59	BLD4 (without 10% EPC)	BLD4 Line 13		0.866	0.866
50	BLD4	BLD4 Line 19		0.980	0.980
51	Other:	_			_
52	Water Testing	BLD4 Line 18		0.909	0.909
63	Metal Detectors	BLD3 Line 32		0.950	0.950
64	Building Cond Survey	BCS Line 7		0.909	0.909
65	Reorganization	Contracts before 7/1/10	.25 of .30>		-
66	https://stateaid.nysed.go ncval 080808.htm	ov/build/html_docs/reorgi	<- Check here		
and the same of th	Aid - Basic:				
58	BLD			351,024	351,024
59	BLD10			543	
70	BLD3			35,445	35,445
71	BLD4 EPC deduct			(42,419)	(42,419)
72	BLD4			1,949,549	2,004,481
73	BLD4 Water			9,999	9,999
74	BLD3 Metal				14,250
75	BLD4 BCS			543	2.1
76		GEN Line 7A		2,303,598	2,372,780
77					
	Aid - Reorganization:				
79	BLD			948	140
80	BLD10			8.58	-
81	BLD3			54	
82	BLD4				
83		GEN Line 8		527	-
84					
85					
86	Total Building Aid			2,303,598	2,372,780
87	, J. J. Danding File			2,000,000	2,0,2,700
88	Change from previous ye				69,182

Sample Project to Review

In this example the project is 18 months beyond the CAD, SA-139 is on file with NYSED, but no CSC nor FCR is on file.

Must review to find out when this project will be complete.

PROJECT NUMBER: 0002-017 PROJECT NAME:

VOTER AUTHORIZATION DATE: 05/16/2017 BLD4 ** CHAPTER 97 **

COMMISSIONER APP DATE: 09/23/2019 DATE CONTRACT SIGNED: 04/08/20 FINAL CSC RECEIVE DATE: 00/00/0000

SA-139 RECEIVE DATE: 10/01/2021 FINAL FCR RECEIVE DATE: 00/00/0000

This is a Chapter 97 project. Chapter 97 projects are those with a Commissioner's Approval Date (CAD) on or after 7/1/11. They are subject to aid start rules included in Chapter 97 of the laws of 2011. Chapter 97 projects will not generate Building Aid or display data on this report until the SA-139, FINAL Certificate of Substantial Completion (CSC) and Final Cost Report all have been received and processed by SED. NOTE: Even if all three documents are received and on file, aid start for Chapter 97 projects may still be deferred if the SA-139 was not received in time to be included in the data file frozen in November of the school year prior to the aid year in which Building Aid could otherwise first start.

Building Aid Output Reports

Output reports may also be used to calculate aid estimates.

The EST reports may be used to calculate aid projections for upcoming year.

```
2020-2021 - Building Aid Report (BLD)
2020-2021 - Building Aid Report Estimated (BLDEST)
2020-2021 - Building 10% Aid Report (BLD10)
2020-2021 - Building 10% Aid Report Estimated (BLD10EST)
2020-2021 - Building Aid Output Report (BLD3)
2020-2021 - Building Aid Output Report Estimated (BLD3-EST)
2020-2021 - Building Aid Output Report (BLD4)
2020-2021 - Building Aid Output Report Estimated (BLD4-EST)
2020-2021 - Building Condition Survey (BCS)
2020-2021 - Building Summary Aid Report (BLD-SBA)
```

Building Aid Summary (BLD SBA) Report

Total aid for prospective projects for current year is \$2,320,229

BUILDING AID OUTPUT REPORT (BLD-SBA)

	BUILDING AID OUTPUT REPORT (BLD-SBA)		
		Glossary	
	A. SUMMARY OF AID		
1	TOTAL REGULAR BUILDING AID INCLUDING REORGANIZATION INCENTIVE AID, SPECIAL LEGISLATION AND NATIVE AMERICAN AID FOR PROJECTS WITH VOTER APPROVAL PRIOR TO 7/1/1998 - TIER 1	(SUM OF BLD ENTS 36, 43, 44, 48)	432,623
2	TOTAL REGULAR BUILDING AID INCLUDING REORGANIZATION INCENTIVE AID, SPECIAL LEGISLATION AND NATIVE AMERICAN AID FOR PROJECTS WITH VOTER APPROVAL ON OR AFTER 7/1/1998 BUT PRIOR TO 7/1/2000 - TIER 2	(SUM OF BLD10 ENTS 40, 48, 49, 52)	0
3	TOTAL REGULAR BUILDING AID INCLUDING REORGANIZATION INCENTIVE AID, SPECIAL LEGISLATION AND NATIVE AMERICAN AID FOR PROJECTS WITH VOTER APPROVAL ON OR AFTER 7/1/2000 BUT PRIOR TO 7/1/2005 - TIER 3	(SUM OF BLD3 ENTS 48, 58, 59)	361,759
4	TOTAL REGULAR BUILDING AID INCLUDING REORGANIZATION INCENTIVE AID AND NATIVE AMERICAN AID FOR PROJECTS WITH VOTER APPROVAL ON OR AFTER 7/1/2005 - TIER 4	(SUM OF BLD4 ENTS 28, 38, 39)	1,525,847

Building Aid Summary

- The Prospective Project Report may be utilized to help you tie out your current year building aid
- For projects listed on the report which are eligible for aid in future years, but not yet complete:
 - Review internally to determine anticipated date for project completion
 - Contact us for Assumed Debt Service (amount for these projects are not listed on Prospective Project Report)
- Our office can provide you with a sample building aid template to estimate current and future aid for budgeting purposes

- Start planning the budget now for 2022-23 school year
- New funding streams available to districts
 - Plan wisely as some of these new revenue sources will only be available for several years (i.e., CARES, CRRSA, ARP, etc.)
- Plan for spending new sources of revenue
 - Federal funding streams
 - Full funding of Foundation Aid for districts receiving less than what the formula would allow
- New priorities / new educational models

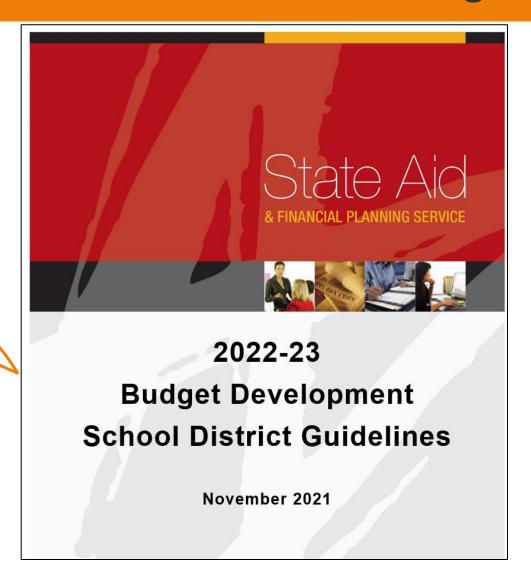
- Work with Superintendent, Board, and Budget Committee to determine items that the district may need to change during this year's budget process
 - Is your financial system currently set up with separate lines broken out for ESSA and Transparency reporting?
 - Are formatting changes needed for the appropriations budget?
 - Did you provide too much or too little details within the prior year budget?

- Schedule regular meetings with department chairs during the budget development process
- Determine the best budgeting method which works for you
- Examples of budgeting methods:
 - Incremental Budgeting
 - Increasing/decreasing line-item expenses from prior year's budget by certain percentage
 - Zero-based budgeting
 - All expenses must be justified and build budget around what is needed for upcoming year
 - Performance-based budgeting
 - Allocating funding based on programmatic results that align with the district's overall goals/mission

- Review all revenues (local, state, and federal) sources
 - For state sources look closely at your district's expense-driven aids
 - Current year spending impacts state aid revenue for upcoming year
 - For federal sources (i.e., CARES, CRRSA, ARP) be certain that all applications and FS-10 forms have been submitted

Resources Available from State Aid Planning

Updated
2022-23
Budget
Development
Guidebook
will be
available later
this month





Budget documents for 2022-23 are available on our website under "Resources" and then "Office/Planning/Budget tab:

BOCES	Office / Planning / Budget	State Aid	Other	
-	Property Tax Cap			
X 2021-22 C	apital Levy Exclusion/Property Tax Cap W	orksheet		January 2021
△ New York	's Tax Levy "Cap" Formula			January 2016
	Tax Levy Numbers			January 2016
∐ Today's Co	ontingent Budgets			January 2016
	Budget and Other			
∠ 2022-23 S	ample Budget Calendar			September 2021
∠ 2022-23 S	ample Budget Deadlines and Actions			September 2021

2022-23 Budget Development Calendar

Budget vote is May 17th

Plan budget development process backwards beginning with this date

2022 SAMPLE BUDGET DEVELOPMENT


STATE AID & FINANCIAL PLANNING SERVICE

DATE	BUDGET DEVELOPMENT
October 2021	Present 2022-23 budget calendar and budget development procedures to the Board of Education for adoption
November 2021	Meet with budget builders and distribute budget guidelines
December 2021	Meet with finance committee (preliminary budget presentation by budget builders)
January 2022	Meet with finance committee and/or Board of Education (on parameters)
January 2022	Meet with budget builders various throughout the month
February 2022	Budget builders submit program budget composite to Business Office
February 2022	Present 2022-23 preliminary budget forecast and budget assumptions to the Board of Education
March 1, 2022	Submit 2022-23 calculation for tax levy limit to Office of State Comptroller, Tax & Finance & SED (single submission to OSC only)
March 2022	Present 2022-23 operational and general support budget to the Board of Education for review and comment (Operations & Maintenance, Transportation and General support)
March 2022	Present 2022-23 debt service and employee benefits budget to the Board of Education for review and commen
March 2022	Present 2022-23 instructional and special education budget to the Board of Education for review and comment
March 29- April 2, 2022	Legal notice of school budget hearing and budget vote. Must advertise four times within seven weeks of the vote with first publication at least 45 days before date of budget vote
April 2022	Finalize 2022-23 educational plan and budget (including BOCES budget) before April 25, 2022 due date for Property Tax Report Card
April 2022	Prepare absentee ballot applications, absentee ballot, related envelopes, and directions. Obtain and use locked ballot box for absentee ballots
April 2022	Deadline for submission of petitions for nominations of BOE candidates (30 days before election, 20 days in small cities)
April 2022	Final draft of budget presented to Board of Education, appointment of clerks and inspectors of elections for budget vote
April 2022	Date for drawing by District Clerk for determination of order for listing Board candidates on ballot or voting machine
April 2022	Property tax report card must be submitted to local newspaper of general circulation



This document contains key deadlines that you must meet during the 2022-23 budget process.

It is recommended that you mark reminders of these dates on your calendar internally.



SCHOOL BUDGET DEADLINES & ACTIONS

STATE AID & FINANCIAL PLANNING SERVICE

DEADLINE	BUDGETARY ACTION
March 1, 2022	Submit information to calculate Tax Levy Limit on Office of State Comptroller's website.
April 2, 2022	Legal notice of date, time, and place of School Budget Hearing and Annual Budget Vote. Must advertise 4 times within 7 weeks with the first legal notice publication occurring at least 45 days before the Annual Budget Vote. Notice should appear in 2 general circulation newspapers. If no such newspapers exist in the district, the notice should be posted in at least 20 public places at least 45 days in advance of the Budget Vote.
April 18, 2022 April 27, 2022	Submission of petitions for Board of Education candidates. Small cities have a deadline of 20 days prior to Budget Vote, April 27. All others have 30 days. Accept petitions through Monday, April 18 as 30 days falls on Sunday, April 17.
April 18, 2022	Last day to submit petitions for propositions to be placed on the ballot.
April 22, 2022	Final date for the adoption of the property tax report card by the Board of Education.
April 25, 2022	Property Tax Report Card must be submitted to SED using the State Aid Management System (SAMS) by the end of the next business day following adoption of the report card but no later than 24 days prior to Budget Vote. Day 24 falls on Saturday 4/23. SED will accept submissions through Monday 4/25. The report card includes: total general fund budget, percentage increase or decrease in total spending and tax levy from prior school year budget, total estimated school tax levy, enrollment growth and the percentage change in enrollment from the previous year, fund balance information (actual and projected), the percentage increase in the consumer price index and the tax levy limit excluding allowable expenditures for exemptions.
	Property Tax Report Card must be transmitted to local newspapers of general circulation.
Through May 16, 2022 (Absentee Ballot List)	District Clerk must maintain list of the names of all individuals provided with absentee ballots. List is subject to public inspection and legal challenge until the day of election.
April 18 – May 10 (Mail Ballots)	Clerk must mail an absentee ballot for every qualified voter who requests one. The ballot must be mailed no earlier than 30 days or later than 7 days prior to the election day.
April 26 – May 3, 2022	Budget Statement and required attachments must be made available, upon request, at each school building and at the district office, public or free association library and on the district's website at least 7 days before Budget Hearing date and at least 14 days before the Budget Vote.
May 3 – May 10, 2022	Hold Budget Hearing 7-14 days prior to Budget Vote Day. Budget Statement (including required attachments) must be made available. The budget must be presented at the hearing in plain language and in 3 components: Administrative, Program, and Capital.
May 4 – May 11, 2022	Mail budget notice to eligible voters after the Budget Hearing but no later than 6 days prior to Budget Vote day
May 17, 2022	Annual Meeting. The sole purpose of the meeting is the Uniform Statewide Budget Vote and Board of Education election.

10 Empire State Boulevard • Castleton, NY 12033 • Phone: 518.477.2635 (Option 1) • http://sap.questar.org • Twitter: QIIISAP

Summary on School Budget Process

- Review audited statements from prior year to ensure balances agree with opening July 1st balances for this school year
- Beginning the budget development process sooner than later allows more time for planning
- Be certain that your district is fully transparent during the budget development process
 - Make information available to all stakeholders throughout the process
 - Make sure reserve funds are understood by the public
 - Explain to public the purpose for why you have them
 - * Fund balance plan should be up to date and include this detail
 - Ensure reserves are adequately funded

Questions?



Next Coffee Talk

Coffee Talk:

Wednesday, *December* 8th at 9:00 am

Topics: State Aid
Output Reports and
Claiming Aid for Special
Education Services



Contact Us!

Questar III State Aid & Financial Planning Service 10 Empire State Boulevard Castleton, NY 12033 (518) 477-2635, Option 1 sap.questar.org @qiiisap